WATTBLOCK ENERGY REPORT

FREE ASSESSMENT

Mantra Sierra Grand 22 Surf Parade Broadbeach QLD 4218

Block Type: High Rise
Total Floors: 32 + 8 Parking

Total Units: 242

Age of Block: 21-30 Years



Estimated 1-STAR NABERS ENERGY RATING

Common Energy: \$176,844 p.a. | Apartment Energy: Est. \$404,500 p.a. | Water: Est. \$136,788 p.a.

FAST PAYBACK OPPORTUNITIES

Wattblock estimates the annual energy costs for your common areas can be reduced by 25% after all fast payback projects.

ESTIMATED COST REDUCTION

ESTIMATED ANNUAL SAVINGS

\$43,753

PROJECT COSTS

\$163,061

ESTIMATED PAYBACK

3.7 Years

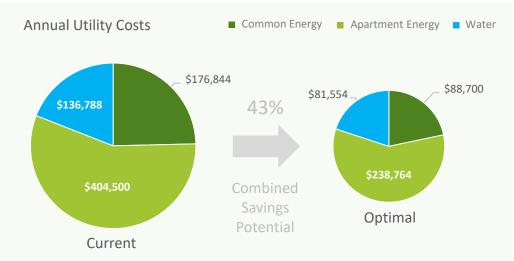
Note: All figures are GST inclusive.

SUSTAINABILITY ROADMAP

Energy efficiency upgrades (e.g. LED lighting) and renewable technologies can lower your energy bill by reducing grid usage.

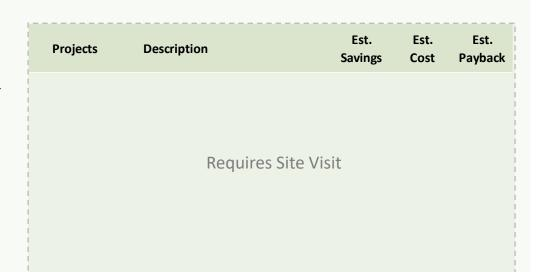
Apartment energy rates can be reduced through the use of bulk billing.

Water savings can be achieved by targeting water leakages and efficiency.



LOW HANGING FRUIT

Wattblock recommends the top projects for your block as summarised in the table.



CUMULATIVE COST REDUCTION

Individual units are estimated to save \$218 p.a. on strata levies, \$228 p.a. on water bills and \$685 p.a. on apartment energy bills after implementation of all identified initiatives.



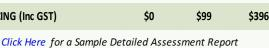
UPGRADE NOW

Our Basic Report gets you a seven page Detailed Assessment Report.

Upgrade to our premium service for an on-site review, recommended projects, tracking, grants and more.

For more information contact Wattblock on 0407 012 034.

SERVICES	FREE	BASIC	PREMIUM
Estimated NABERS rating	✓	✓	✓
Environmental Achievement	✓	✓	✓
Detailed Report (7 Pages)	×	✓	✓
Site Visit (1 hour)	×	×	✓
Project Recommendations	×	×	✓
Progress Reports (2 years)	×	×	✓
Grant Opportunities	х	x	✓
PRICING (Inc GST)	\$0	\$99	\$396





ENVIRONMENTAL ACHIEVEMENT

Following sustainability initiatives your block will exceed the national carbon reduction target of 5% set for 2020. If every block did this, we would be well on our way to exceeding the target.



PROPORTION OF POPULATION LIVING IN THIS BLOCK TYPE 3.8%	AVERAGE OCCUPANCY RATE PER APARTMENT 1.92	NUMBER OF BLOCK RESIDENTS 465	ENERGY USE PER APARTMENT (MJ / YR) 37,405
CURRENT BLOCK CO ₂ EMISSIONS (TONNES/YR) 2,665	EMISSIONS SAVINGS OPPORTUNITY (TONNES/YR) 521	EQUIVALENT NUMBER OF TREES PLANTED 7,812	NATIONAL CO ₂ REDUCTION TARGET 2020 CONTRIBUTION 391%

The information, statements, statistics and commentary contained in this report have been prepared by Investment Advantaged Software Pty Ltd, trading as Wattblock. Wattblock does not express an opinion as to the accuracy or completeness of the information provided, the assumptions made or any conclusions reached. Wattblock may in its absolute discretion, but without being under any obligation to do so, update, amend or supplement this report at any time. The information contained in this report has not been subject to an energy audit by a certified industry practitioner. The information must not be copied, reproduced, distributed, or used, in whole or in part, for any commercial purpose without the written permission of Wattblock

© Wattblock



www.wattblock.com.au