WATTBLOCK ENERGY REPORT

FREE ASSESSMENT

Prepared For: Owners Corp.

24 Cook Street

Glebe NSW 2037

Block Type: Low Rise
Total Floors: 3 + 1 Parking

Total Units: 9

Age of Block: 21-30 Years



Estimated 1-STAR NABERS ENERGY RATING

Common Energy: \$2,901 p.a. | Apartment Energy: Est. \$14,500 p.a. | Water: Est. \$2,923 p.a.

FAST PAYBACK OPPORTUNITIES

Wattblock estimates the annual energy costs for your common areas can be reduced by 49% after all fast payback projects.

ESTIMATED COST REDUCTION

49%

ANNUAL SAVINGS

\$1,435

ESTIMATED PROJECT COSTS

\$2,153

ESTIMATED PAYBACK

1.5 Years

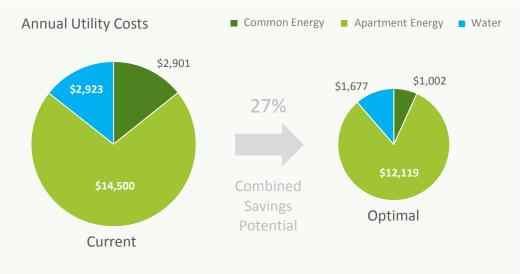
Note: All figures are GST inclusive.

SUSTAINABILITY ROADMAP

Energy efficiency upgrades (e.g. LED lighting) and renewable technologies can lower your energy bill by reducing grid usage.

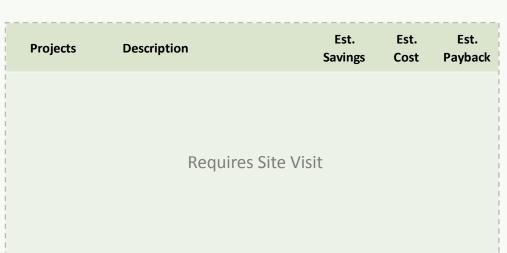
Apartment energy rates can be reduced through the use of bulk billing.

Water savings can be achieved by targeting water leakages and efficiency.



LOW HANGING FRUIT

Wattblock recommends the top projects for your block as summarised in the table.



CUMULATIVECOST REDUCTION

Individual units are estimated to save \$187 p.a. on strata levies, \$138 p.a. on water bills and \$265 p.a. on apartment energy bills after implementation of all identified initiatives.



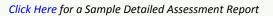
UPGRADE NOW

Our Basic Report gets you a seven page Detailed Assessment Report.

Upgrade to our premium service for an on-site review, recommended projects, tracking, grants and more.

For more information contact Wattblock on (02) 9977 1801.

SERVICES	BASIC	PREMIUM
Energy Assessment Report	\checkmark	✓
Site Visit (1 hour)	×	✓
Ongoing Billing Analysis	×	✓
Recommended Projects	×	✓
New Technology Updates	×	✓
Grant Opportunities	×	✓
8 x Quarterly Progress Updates	×	✓
Environmental Achievement	✓	✓
PRICING (Inc GST)	\$99	\$396





ENVIRONMENTAL ACHIEVEMENT

Following sustainability initiatives your block will exceed the national carbon reduction target of 5% set for 2020. If every block did this, we would be well on our way to exceeding the target.



PROPORTION OF POPULATION LIVING IN THIS BLOCK TYPE	AVERAGE OCCUPANCY RATE PER APARTMENT	NUMBER OF BLOCK RESIDENTS	ENERGY USE PER APARTMENT (MJ / YR)
3.8%	1.92	17	22,021
CURRENT BLOCK CO ₂ EMISSIONS (TONNES/YR)	EMISSIONS SAVINGS OPPORTUNITY (TONNES/YR)	EQUIVALENT NUMBER OF TREES PLANTED	NATIONAL CO ₂ REDUCTION TARGET 2020 CONTRIBUTION
58	8	124	284%

The information, statements, statistics and commentary contained in this report have been prepared by Investment Advantaged Software Pty Ltd, trading as Wattblock. Wattblock does not express an opinion as to the accuracy or completeness of the information provided, the assumptions made or any conclusions reached. Wattblock may in its absolute discretion, but without being under any obligation to do so, update, amend or supplement this report at any time. The information contained in this report has not been subject to an energy audit by a certified industry practitioner. The information must not be copied, reproduced, distributed, or used, in whole or in part, for any commercial purpose without the written permission of Wattblock.